LEXA® STONE

SLEEK STONE WITH TIMELESS PROFILE

This sleek stone allows you to create a modern masonry cladding. Lexa® stone is elegant and simple. Its attractive texture offers a slender appearance, with chamfered edges accentuating its clean lines. It also blends perfectly with the rest of our Lexa® collection of landscaping products.





♦ COLOURS & TEXTURES





Alpine Grey (suggested Rockland Black (suggested

mortar colour: natural) mortar colour: black) A/B - 32259719


A/B - 32259717

C - 32259711

C - 32259713

SHAPES & SIZES

Α	90 mm x 76 mm x var.	3 1/2" x 3" x var.
В	90 mm x 114 mm x var.	3 1/2" x 4 1/2" x var.
С	90 mm x 198 mm x var.	3 1/2" x 7 13/16" x var.







C (Sold separately)

SUGGESTED LAYING PATTERN







- 1 cube larges stones + 2 cubes samll and medium stones - linear
- 1 cube larges stones + 2 cubes samll and medium stones - modular
- 1 cube samll and medium stones

O FEATURES & BENEFITS

- · Allows for a modular or linear installation
- · Reduces the number of cuts required and waste due to its modular dimensions
- · Presents chamfered edges to accentuate clean lines
- Includes a percentage of stones with finished ends to achieve corners

EXECUTE PACKAGING INFORMATION

	ALPINE GREY			
	SMALL-MEDIUM	LARGE		
Weight per cube (kg)	1489	1489		
Rows per cube	8	8		
Sq.ft. per row	10.53	10.53		
Sq.ft. per cube	84.24	84.24		
Corner pieces	50% - 21 ft. vertical	50% - 21 ft. vertical		
Lin. ft. per row	31	15.50		
Lin. ft. per cube	245	124		
Qty per cube	128 units	64 units		

ROCKLAND BLACK

SMALL-MEDIUM	LARGE			
2061	2061			
8	8			
10.53	10.53			
84.24	84.24			
50% - 21 ft. vertical	50% - 21 ft. vertical			
31	15.50			
245	124			
128 units	64 units			

TECHNICAL INFORMATION

Product	Standard	Compressive Strength	Density	Absorption	Dimension	Tolerance	Fire Resistance (CNB)
Lexa Stone	CSA A165.1	15 MPa	A : Over 2000 kg/m³	A : 175 kg/m³	Thickness: Height: Length:	±2.0 mm ±2.0 mm ±3.0 mm	1.39 hours

